

PROJECT SUMMURY

Verdana is in *Dubai Investments Park (DIP)*, which offers contemporary high-end residential community, delivering the whole luxury lifestyle with close proximity to most of Dubai's attractions, and is surrounded by parks, schools, mosques, and community retails. The DIP community is intended to be one of the region's most environmentally friendly developments.

Extensive landscaping and environmentally friendly policies emphasize the company's commitment to a green, clean environment.

Verdana has a mix of units, it contains **280** Townhouses and **363** Apartments; with Amenities that are easily accessible.

In terms of design, quality, and space, they have all been built to the highest international standards.

UNIT FEATURES

- Private Balconies / Terraces as per unit plan
- · Kitchen cabinets and countertops
- Fully tiled bathrooms,
- · Vanity units & Mirrors
- · Air conditioning
- Built-in wardrobes in bedrooms
- Some bedrooms with private bathroom
- · Laundry & Maid Room in some townhouses
- Double Height Living room in some townhouses
- Sky roof in some townhouses









AMENITIES & SERVICES

- · Private Parkings for each unit
- · Large Swimming Pool
- Kids' Swimming Pool
- Gymnasium
- Clubhouse
- Shaded Seating Areas
- · Landscape Areas
- Large Elevators
- · Kids Play Area
- BBQ Stations

LOCATION FEATURES

Centred location in Dubai

- 18 minutes driving to Dubai Marina
- **18** minutes driving to Dubai Park and Resorts
- 20 minutes driving to Palm Jumeirah
- 21 minutes driving to Global Village
- **21** minutes driving to Al Barsha Mall
- **23** minutes driving to Mall of The Emirates
- **24** minutes driving to IMG World
- **26** minutes driving to Burj Khalifa/Dubai Mall









UNIT MIX

Verdana Townhouses:

Two Bedroom: 110 Townhouses
Three Bedroom: 32 Townhouses
Four Bedroom: 138 Townhouses
Total No. of Units: 280 units

Verdana *Residence*:

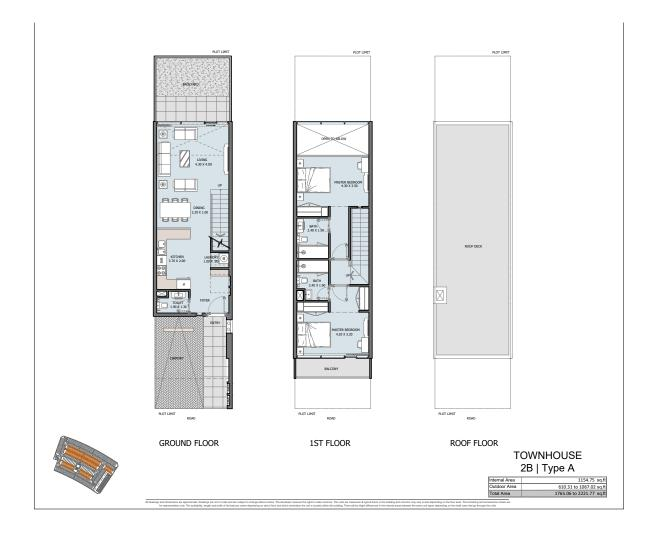
Studio: 110 Apartments

One Bedroom: 110 Apartments
Two Bedroom: 98 Apartments
Three Bedroom: 15 Apartments
Four Bedroom: 30 Apartments
Total No. of Units: **363** units





























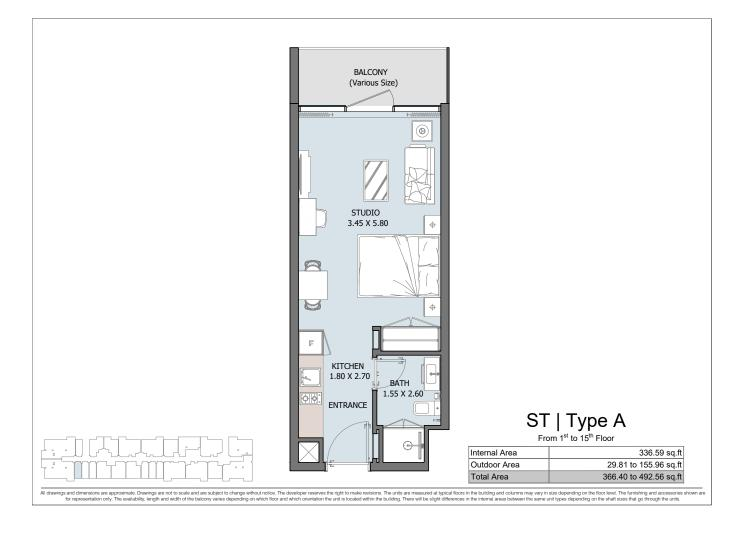








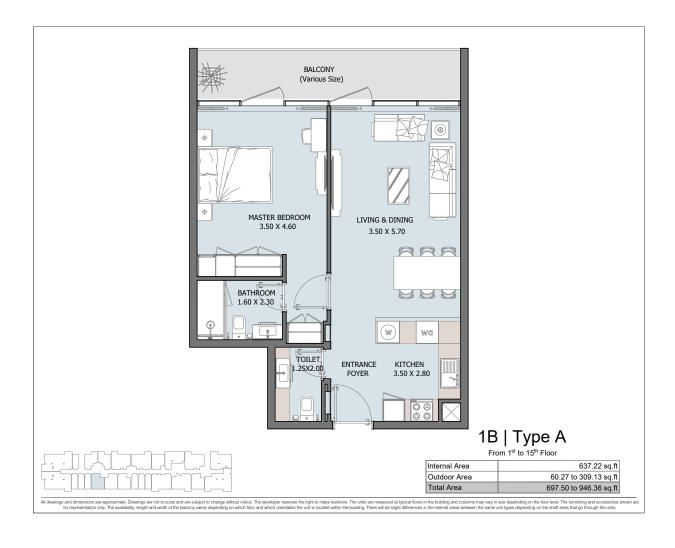








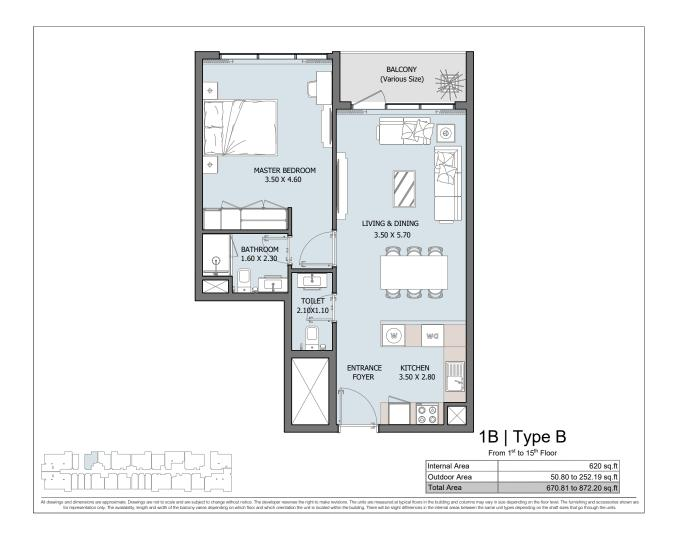




















$\underset{\mathsf{From}\ 1^{\mathsf{st}}\ \mathsf{to}\ 15^{\mathsf{th}}\ \mathsf{Floor}}{\mathsf{2B}\ |\ \mathsf{Type}\ A}$


Internal Area	1025.15 sq.ft
Outdoor Area	68.99 to 402.03 sq.ft
Total Area	1094.15 to 1427.19 sq.ft

gs and dimensions are approximate. Drawings are not to scale and are subject to change without notice. The developer reserves the right to make revisions. The units are measured at typical floors in the building and columns may vary in size depending on the floor level. The turnishing and accessories for representation only. The availability, length and width of the balcony varies depending on which floor and which orientation the unit is located within the building. There will be slight differences in the internal areas between the same unit types depending on the floor is that a part of the properties of the proper





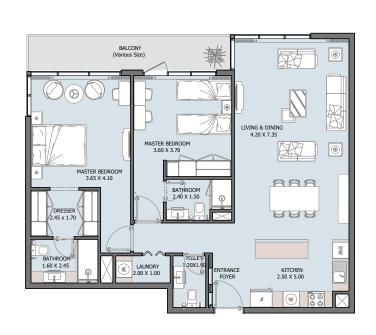












 $2B \mid Type \ C$

Internal Area	1132.36 sq.ft
Outdoor Area	108.93 to 433.24 sq.ft
Total Area	1241.29 to 1565.61 sq.ft

gs and dimensions are approximate. Drawings are not to scale and are subject to change without notice. The developer reserves the right to make revisions. The units are measured at typical floors in the building and columns may vary in size depending on the floor level. The furnishing and accessories shown are for representation only. The availability, length and width of the balcony varies depending on which floor and which orientation the unit is located within the building. There will be slight differences in the internal areas between the same unit types depending on the shart sizes that go through the units.









$2B \mid Type D \\ \text{From 1}^{\text{st}} \text{ to 10}^{\text{th}} \text{ Floor}$

Internal Area	1066.59 sq.ft
Outdoor Area	66.06 to 318.61 sq.ft
Total Area	1132.69 to 1385.21 sq.ft

All drawings and dimensions are approximate. Drawings are not to scale and are subject to change without notice. The developer reserves the right to make revisions. The units are measured at typical floors in the building and columns may vary in size depending on the floor level. The turnishing and accessories for representation only. The availability, length and width of the balcony varies depending on which floor and which orientation the unit is located within the building. There will be slight differences in the internal areas between the same unit types depending on the shaft sizes that go through the units





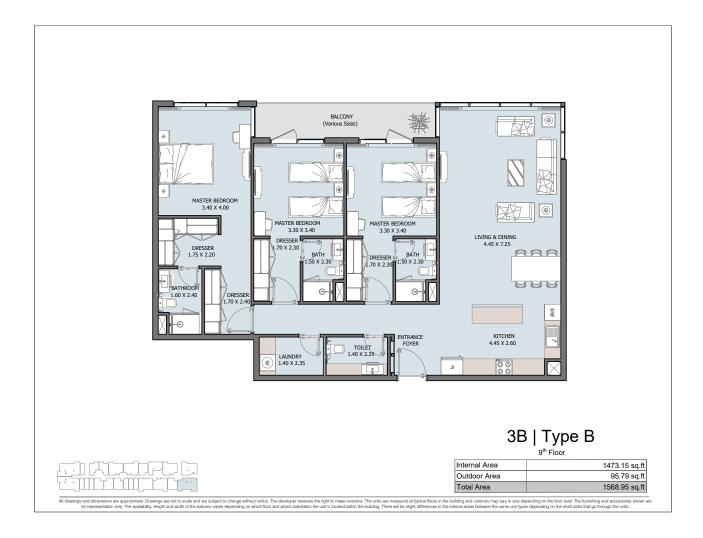
















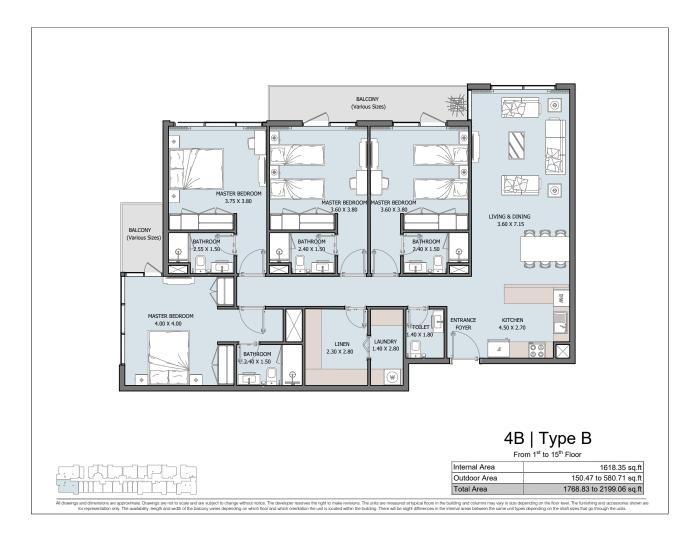














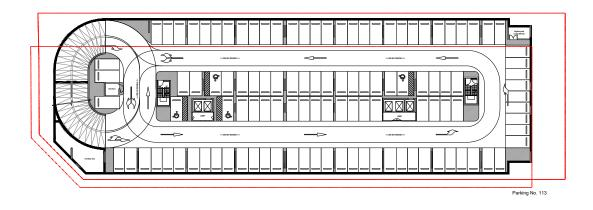




VERDANA-

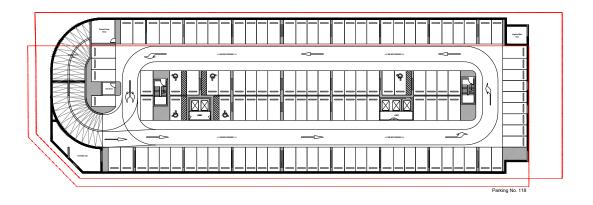
BASEMENT 01

◯ J1B ◯ 1B ◯ 2B ◯ 3B ◯ 4B



VERDANA-

BASEMENT 02





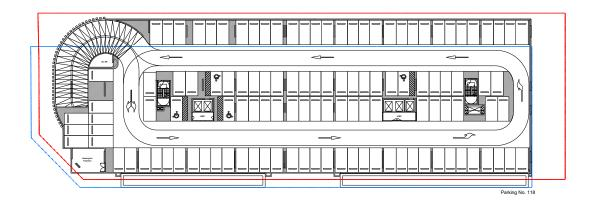




VERDANA-

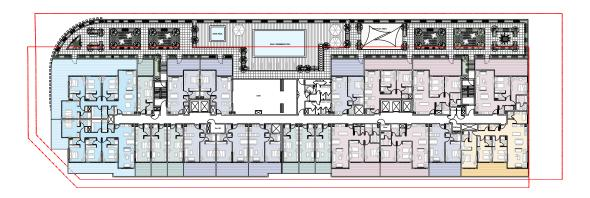
PODIUM 01

◯ J1B ◯ 1B ◯ 2B ◯ 3B ◯ 4B



VERDANA-

FIRST FLOOR









VERDANA-

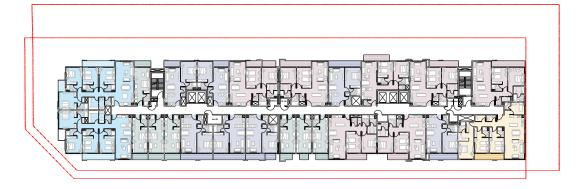
SECOND FLOOR

◯ J1B ◯ 1B ◯ 2B ◯ 3B ◯ 4B



VERDANA-

TYPICAL 3^{RD} TO 10^{TH}





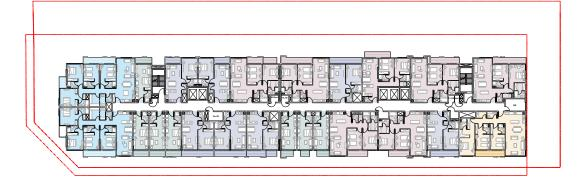




VERDANA-

9THFLOOR

◯ J1B ◯ 1B ◯ 2B ◯ 3B ◯ 4B



VERDANA-

TYPICAL 11TH TO 15TH









VERDANA-

ROOF FLOOR

◯ J1B ◯ 1B ◯ 2B ◯ 3B ◯ 4B

